

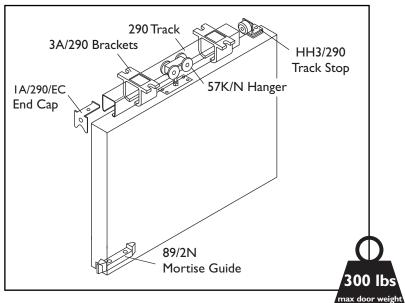


ASSA ABLOY, the global leader in door opening solutions

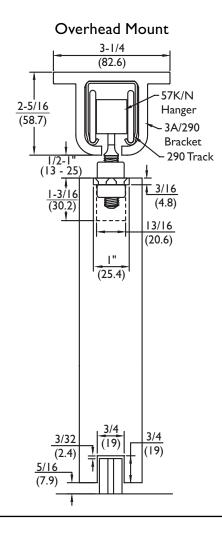
800-824-3018 • www.pemko.com

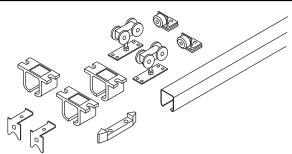
Door Leaf Capacity - Up to 300 lbs.

HENDERSON



Part Number	Material	Track Length	DoorWidth
H300S-OH/6	Steel	72"	36"
H300S-OH/8	Steel	96"	48"
H300S-OH/10	Steel	120"	60"
H300S-OH/12	Steel	144"	72"





H300S-OH Kits Include:

- I ea 290 Galvanized Steel Track
 - 3A/290 Aluminum Alloy Overhead Mount Track Brackets (One at each end and no more than three feet in between)
- 2 ea I A/290/EC Aluminum Alloy End Caps
- 2 ea 57K/N White Nylon Body and Wheels, Zinc Coated Steel Pendant Bolt Hangers
- 2 ea HH3/290 Galvanized Steel In-Track Stops
- I ea 89/2N Gray Nylon Mortise Guide

IMPORTANT:

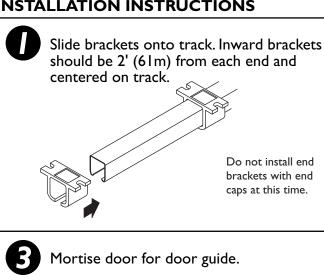
Visually check all bolts and screws; tighten if necessary.

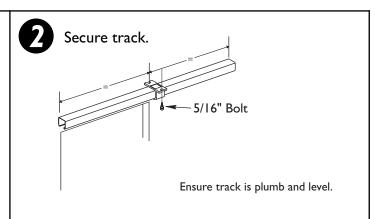
If access door is installed, check operation.

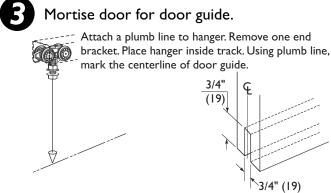
Check operation of doors for ease.

- Door catches floor guide: Check that the track is level. Ensure that the track and floor guide are parallel to within +/- 1/8" (3).
- Door scrubs: Check that the door is level on hangers.
- Door moves while in operation: Check hangers are installed correctly.

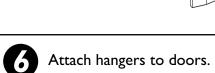
INSTALLATION INSTRUCTIONS

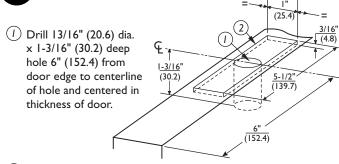






Fit door guide to floor. Wall





Prepare top of door for hanger hardware.

2 Route door for 3/16" (4.8) thick, 5 1/2" (139.7) long, and 1" (25.4) wide plate centered on center line of hole and thickness of door.

