

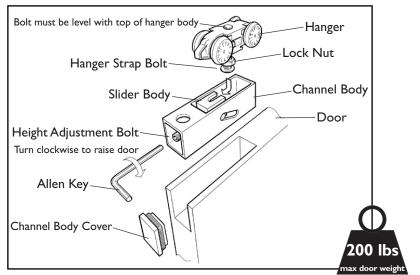
LP200 Series Sliding Door Hardware Installation Instructions

ASSA ABLOY, the global leader in door opening solutions

800-824-3018 • www.pemko.com

Door Leaf Capacity - Up to 200 lbs.

HENDERSON



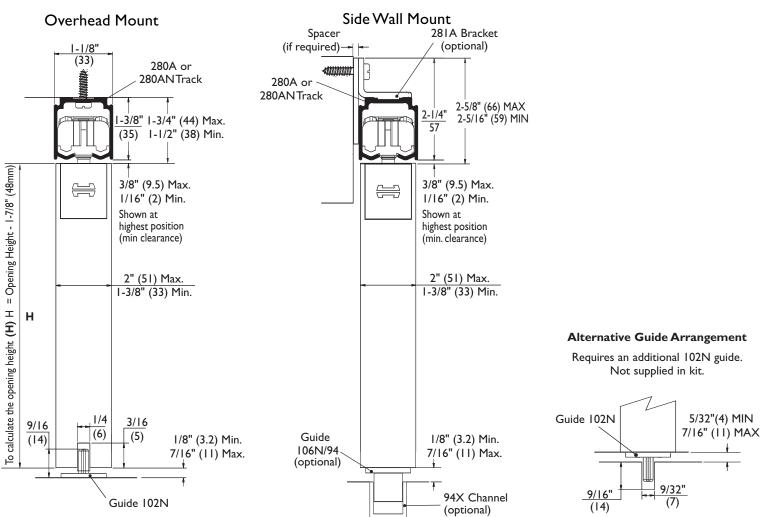
LP200A Kits Include:

- I ea 280AN Aluminum Track
- I ea LH100 Hardware Kit

LH100 Hardware Kits Include:

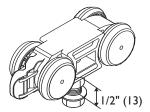
- 2 ea Low Head Room Units
- 2 ea End Caps
- 2 ea In-Track Clip Stops
- I ea Screw Pack
- 2 ea Low Head Room Hangers
- I ea 102N White Nylon Mortise Guide
- I ea Small Spanner
- I ea 4mm Allen Key

Kit No.	Material	Max Leaf Size
LP200A/6	aluminum track / 6'	96" x 36" x 2"
LP200A/8	aluminum track / 8'	96" x 48" x 2"
LP200A/10	aluminum track / 10'	96" x 60" x 2"

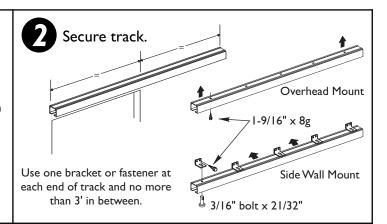


INSTALLATION INSTRUCTIONS

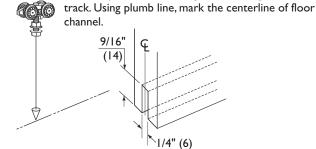




Place nut inside hanger body. Thread locking nut onto bolt and then screw bolt into the nut within hanger. Leave a 1/2" clearance between the base of the hanger and bolt head, as shown.

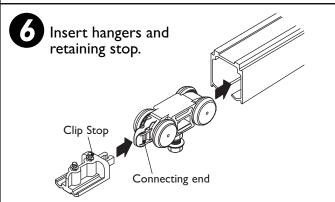


Mortise door for door guide.



Attach a plumb line to hanger. Place hanger inside

Fit door guide.



Fix both channel bodies into door.

